Drypower

VRLA AGM CYCLIC RANGE
DEEP CYCLE POWER



12V

5Ah

SLA



12SB5C

Rechargeable AGM Sealed Lead Acid Battery

SP	EC	161	$C\Lambda$	ΤI	\cap	NIC
J F		ІГІ	UH		VI	V

Nominal Voltage		12V
Nominal Capacity	,	
20 hour rate	(0.250A to 10.50V)	5Ah
10 hour rate	(0.475A to 10.50V)	4.75Ah
5 hour rate	(0.850A to 10.20V)	4.25Ah
1C	(5A to 9.60V)	2.83Ah
3C	(15A to 9.60V)	2Ah

Weight Approx. 1.9kg

Internal Resistance (at 1KHz) Approx. $18m\Omega$

Maximum Discharge Current (5 secs) 75A

Charge Methods at 25°C

Cycle Use
Charging Voltage
Coefficient -5.0mV/°C/Cell

Maximum Charging Current

Standby Use
Float Charging Voltage

14.4V to 15.0V
15.0V
1.5A

Coefficient -3.0mV/°C/Cell

Operating Temperature Range

 Charge
 −15°C to 40°C

 Discharge
 −15°C to 50°C

 Storage
 −15°C to 40°C

Charge Retention (Shelf Life) at 20°C

 1 month
 92%

 3 months
 90%

 6 months
 80%

Case Material ABS UL94 HB

Termination F1 (Faston Tab 187)

Design Life 3-5 years

Classified as a non-spillable battery. Approved for transportation by:

- Air (IATA/ICAO provision A67)
- Road
- Sea (per IMDG Special Provision 238)

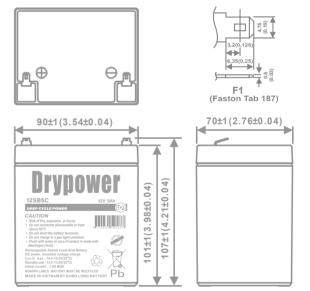


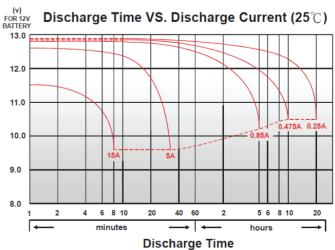
Barcode



DIMENSIONS

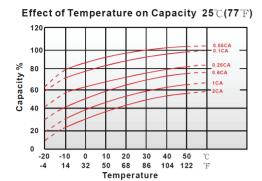
mm (inch)

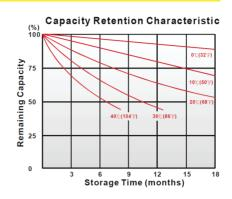


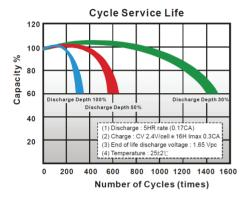


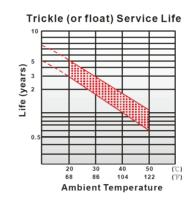


CHARACTERISTICS CHARTS









FEATURES & BENEFITS

- Industry leading 99.99% pure lead content for superior service life and dependable performance.
- Special grid frame alloy design with outstanding anti-corrosion performance.
- Maintenance free technology and non-spillable design.
- Suitable for use in any orientation (except inverted) for use in hard to reach locations.
- Higher percentage of tin content compared with the industry standard. Tin extends battery standby life by minimising sulphation (corrosion) especially at higher temperatures.
- Manufactured by Kung Long Battery (KLB) at facilities in Taiwan and Vietnam. KLB is a leading manufacturer and complies with relevant international quality standards including ISO9001, CE ETL9000, UL1989, OHSAS18001 and ISO17025. KLB supports Green Sustainable supply chain practices.









PERFORMANCE DATA

Discharge Rates in Watts to Various End Voltages at 25°C (77°F)								
Time	End Voltage	1.85V	1.80V	1.75V	1.70V	1.67V	1.65V	1.60V
5	min	35.6	38.7	40.7	42.6	43.4	44.6	46.1
10	min	25.6	27.6	29.1	30.1	30.5	31.2	32.2
15	min	19.9	21.4	22.1	22.7	23	23.4	23.8
30	min	10.9	11.5	11.9	12.3	12.4	12.5	12.7
60	min	5.95	6.27	6.47	6.7	6.82	6.93	7.07
120	min	3.13	3.38	3.53	3.65	3.72	3.8	3.92
180	min	2.53	2.72	2.85	2.97	3.02	3.07	3.15
240	min	2.02	2.15	2.27	2.33	2.37	2.4	2.45
300	min	1.73	1.87	1.95	1.98	2.00	2.02	2.05
600	min	1.01	1.09	1.15	1.17	1.18	1.19	1.21
1200	min	0.53	0.572	0.603	0.615	0.62	0.625	0.633

Discharge Rates in Amperes to Various End Voltages at 25°C (77°F)								
Time	End Voltage	1.85V	1.80V	1.75V	1.70V	1.67V	1.65V	1.60V
5	min	17.4	21.3	23.4	25.3	25.9	26.5	27.2
10	min	12.9	14.5	15.4	15.9	16.3	16.6	17
15	min	9.72	10.3	10.7	10.9	11	11.1	11.3
30	min	5.72	6.03	6.13	6.25	6.29	6.34	6.42
60	min	3.04	3.2	3.38	3.46	3.49	3.53	3.59
120	min	1.58	1.7	1.79	1.87	1.91	1.94	1.99
180	min	1.23	1.31	1.37	1.43	1.45	1.48	1.51
240	min	1.00	1.07	1.11	1.15	1.16	1.18	1.21
300	min	0.851	0.898	0.919	0.942	0.953	0.962	0.978
600	min	0.497	0.506	0.514	0.521	0.524	0.529	0.535
1200	min	0.268	0.274	0.279	0.284	0.286	0.287	0.291

All data on the spec. sheet is an average value:

The tolerance range : $X < 6min (+15\% \sim -15\%)$, $6min \le X < 10min (+12\% \sim -12\%)$, $10min \le X < 60min (+8\% \sim -8\%)$, $X \ge 60min (+5\% \sim -5\%)$

Aug2020

Performance may vary depending on application. All specifications are correct at time of creation. All specifications and operation conditions contained in this datasheet are subject to change or improvement without prior notice to the user. This data is for evaluation purposes only. No guarantee is intended or implied by this data. For clarification and updated information, please contact us.