STANDBY LONG LIFE POWER



12V

135Ah

SLA

AGM

12TP140FT-FR

Rechargeable AGM Sealed Lead Acid Battery

SPECIFICATIONS	
Nominal Voltage	12V
Nominal Capacity	

 20 hour rate
 (6.75A to 10.5V)
 135Ah

 10 hour rate
 (12.5A to 10.8V)
 125Ah

 5 hour rate
 (21.25A to 10.2V)
 106.3Ah

 1 hour rate
 (75A to 9.6V)
 75Ah

 1C
 (125A to 9.6V)
 62.5Ah

Weight Approx. 39kg

Internal Resistance (at 1KHz) Approx. $7m\Omega$

Maximum Discharge Current (5 secs) 1250A

Charge Methods at 25°C

Cycle Use
Charging Voltage
Coefficient -5.0mV/°C/Cell

Maximum Charging Current

40.5A

Standby Use

Standby Use
Float Charging Voltage 13.5V to 13.8V
Coefficient -3.0mV/°C/Cell

Operating Temperature Range

Charge -15° C to 40° CDischarge -15° C to 50° CStorage -15° C to 40° C

Charge Retention (Shelf Life) at 20 $^{\circ}$ C

 1 month
 98%

 3 months
 94%

 6 months
 85%

Case Material UL94 V-0 Flame Retardant

Termination F18 (M8 Bolt)

Description of Torque Value of Hardware for the Terminals

Recommended Torque Value M8: 12 N-m (122kgf-cm) Max. Allowable Torque Value M8: 15 N-m (153kgf-cm)

Design Life

Classified as a non-spillable battery. Approved for transportation by:

- Air (IATA/ICAO provision A67)
- Roac

Barcode

• Sea (per IMDG Special Provision 238)

TATA

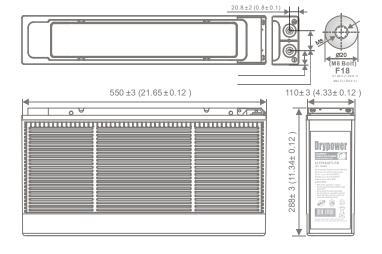
12 Years

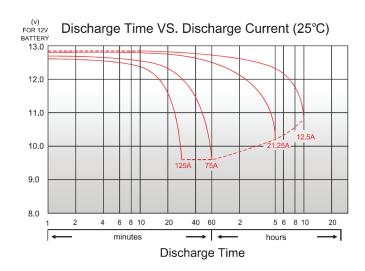




DIMENSIONS

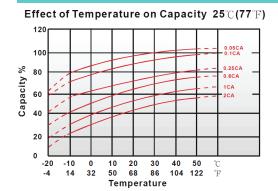
mm (inch)

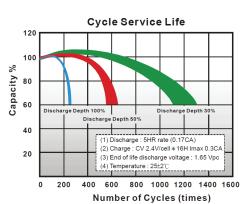


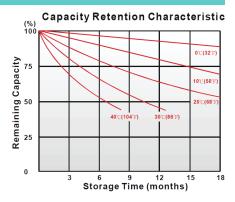


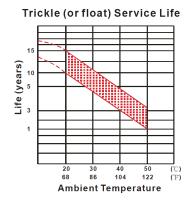
Drypower

CHARACTERISTICS CHARTS









FEATURES & BENEFITS

- Industry leading 99.99% pure lead content for superior service life and dependable performance.
- Long service life to reduce maintenance and logistical costs across telecom, utilities and off-grid applications.
- Minimises sulphation with a thicker plate design and higher percentage of tin content to maximise battery standby life.
- High rate discharge capable to ensure reliable performance.
- Maintenance free technology and non-spillable design.
- Manufactured by Kung Long Battery (KLB) at facilities in Taiwan and Vietnam. KLB is a leading manufacturer and complies with relevant international quality standards including ISO9001, CE ETL9000, UL1989, OHSAS18001 and ISO17025. KLB supports Green Sustainable supply chain practices.









PERFORMANCE DATA

Discharge Rates in Watts to Various End Voltages at 25°C (77°F) End Voltage 1.80V 1.85V 1.75V 1.70V 1.67V 1.65V 1.60V Time 268 328 370 397 404 413 422 15 min 30 min 159 196 220 236 240 246 251 136 146 152 156 157 60 min 155 159 77.2 82.8 85.2 87.2 87.8 120 88.5 89.2 min 67.2 180 min 59.3 63.5 65.3 66.7 67.7 68.2 48.5 51 52.5 54 54.5 55 240 min 53.7 300 min 40.8 43 44.5 45.7 46 46.5 46.8 28.3 29.8 31 32 32.7 480 min 31.8 32.3 600 24.5 25.5 26.3 27 27.2 27.3 27.5 min 1200 min 12.6 13.2 13.5 13.8 13.9 14 14.1

Discharge Rates in Amperes to Various End Voltages at 25°C (77°F) End Voltage 4 95V 4 95V 4 75V 4 75V 4 75V 4 65V									
ime	End voltage	1.85V	1.80V	1.75V	1.70V	1.67V	1.65V	1.60V	
15	min	153	188	213	226	230	235	241	
30	min	89.2	108	121	129	131	134	137	
60	min	70.4	75.9	77.8	79.5	80.1	80.8	81.6	
120	min	38.2	42.3	44	45.3	45.7	45.2	45.8	
180	min	27.7	30.8	31.9	32.8	33.1	33.5	34	
240	min	22.6	24.8	25.7	26.4	26.6	26.9	27.2	
300	min	19.9	21.3	22.1	22.6	22.7	22.9	23.1	
480	min	14.30	15.2	15.6	15.8	15.9	16	16.1	
600	min	11.8	12.6	13	13.3	13.4	13.5	13.6	
1200	min	6.42	6.63	6.72	6.79	6.82	6.85	6.89	

All data on the spec. sheet is an average value:

The tolerance range : $X < 6min (+15\% \sim -15\%)$, $6min \le X < 10min (+12\% \sim -12\%)$, $10min \le X < 60min (+8\% \sim -8\%)$, $X \ge 60min (+5\% \sim -5\%)$

Aug2020

Performance may vary depending on application. All specifications are correct at time of creation. All specifications and operation conditions contained in this datasheet are subject to change or improvement without prior notice to the user. This data is for evaluation purposes only. No guarantee is intended or implied by this data. For clarification and updated information, please contact us.