A Use Purpose

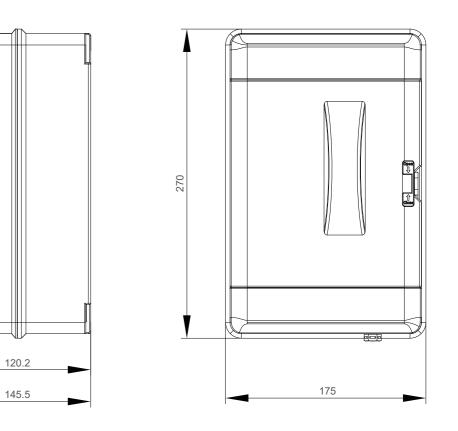
degree is IP65.

WPB-1, WPB-2 waterproof installation box, are suitable for the protection housing of 2P plastic

shell circuit breaker, Ex9MD160A and Ex9MD250A respectively, the protection

B Installation

Outline Drawings



NOalk

A Safety Warning:

1) Only professional technicians are allowed for installation and

2) It is strictly prohibited to install in the environment containing inflammable, explosive gas and

when installing and maintaining

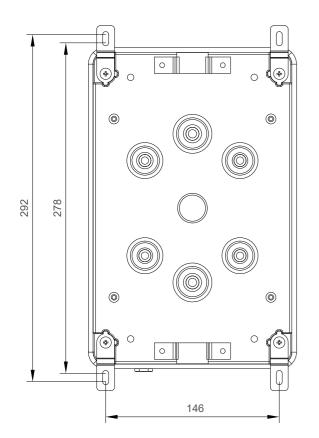
4) Do not touch the conductive part of the product during

maintenance.

the product.

working.

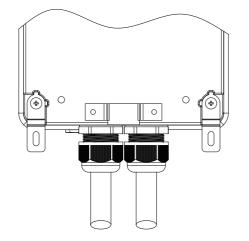
moist condensation. 3) Power must be turned off



Screw Torque		
Screw Model	N.m	

1.8

M5



mm

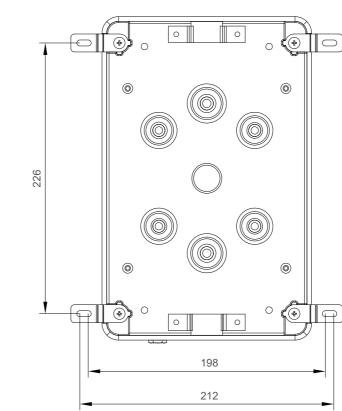


Fig 2 2-in 2-out mounting sizes drawings

Fig 1 WPB-1、WPB-2 outline sizes drawings

mm

Screw Torque	
Screw Model	N.m
M5	1.8

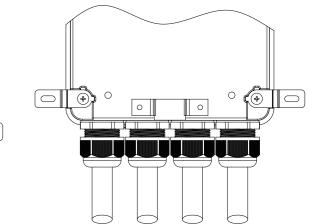
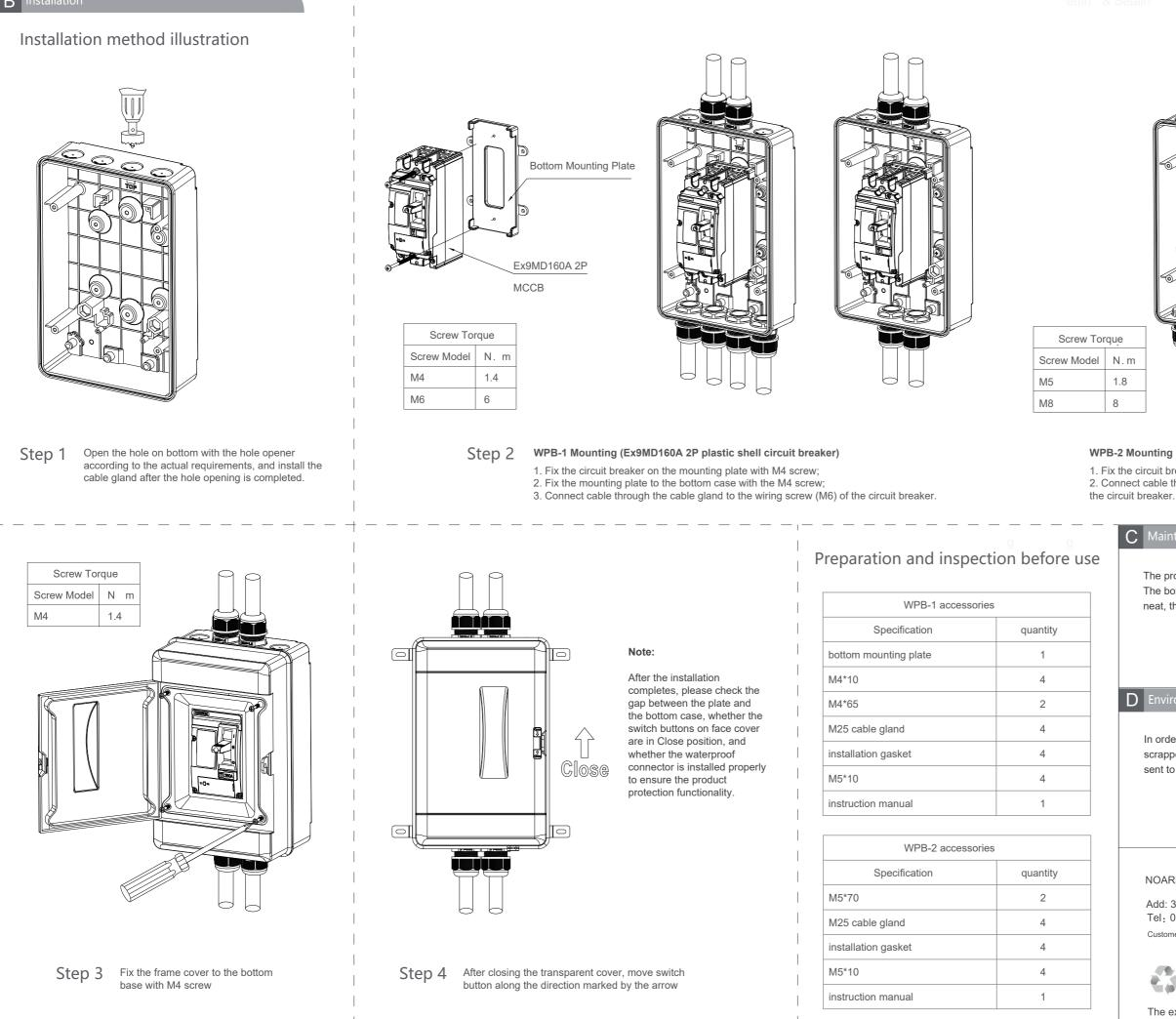
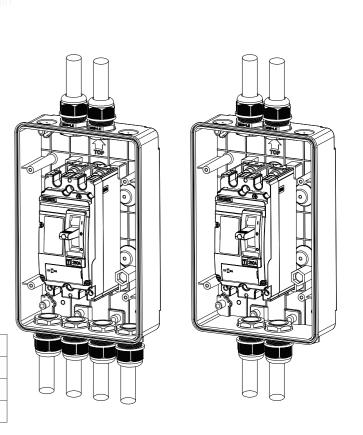


Fig 3 2-in 4-out mounting sizes drawings

mm





WPB-2 Mounting (Ex9MD250A 2P plastic shell circuit breaker)

1. Fix the circuit breaker on the bottom base with M5 screw; 2. Connect cable through the cable gland to the wiring screw (M8) of

C Maintenanc

The product shall be checked regularly during installation and operation. The box shall not be damaged, the wiring in the box shall be correct and neat, the screws shall be tightened and not be loose.

D Environmental Protection

In order to protect the environment, when the product or its parts are scrapped, please properly dispose of them as industrial wastes; or be sent to the recycling station for assortment, dismantling and recycling.

NOARK Electrics (Shanghai) Co., Ltd.

Add: 3857 Sixian Road, Songjiang District, Shanghai Tel: 021-3779 1111 Customer Service Hotline: 🕓 400-1092-111



Printed with environmentally-friendly paper

The expression right of the instructions are owned by NOARK.